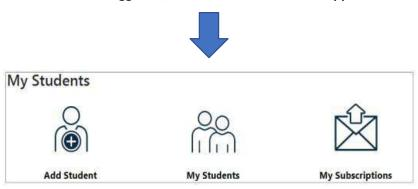


HOW TO SUBSCRIBE FOR BUS DELAYS AND CANCELLATIONS

STWDSTS requires a login to be created using your email and a password in order to find out your child's transportation information and subscribe to notifications.

- A login can be made at www.findmyschool.ca
- Select 'Parent Portal' to login. If you have a login from previous years, please use that for logging in.
- If you forget your password, you can reset your password.

Once logged in, the dashboard below will appear



HOW TO ADD A NEW STUDENT CLICK ON THE ICON BELOW



When adding a student to your parent account, you are now required to enter the Student ID number (OEN found on any Ontario report card). If your student has not received an OEN number, you will receive pertinent information from STWDSTS via mail prior to the start of the school year which will allow you to add a student without an OEN. OEN's are usually added to student records before the end of September.

Follow the prompts by completing the fields required to add a student.

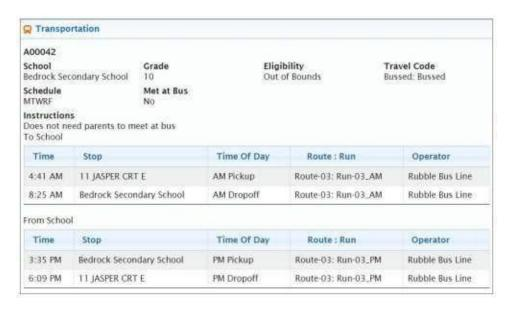
HOW TO VIEW YOUR STUDENTS

CLICK ON THE ICON BELOW



You will see 4 sections.

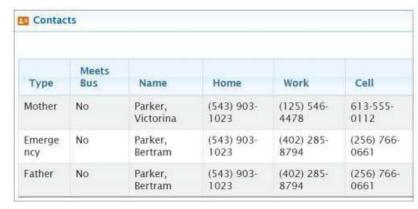
Transportation - This will show the eligibility of the student and what route the student is assigned to. The bus stop location and time. If any of this information is not correct, please contact STWDSTS to speak with the technician in charge of your student's school.





Information - This will show the student's personal information. The student's address will appear here. If the student has more than one address (second home, sitter), they will also appear here. If any of this information is incorrect, please contact the student's school to have the addresses changed or removed.

Contacts - The contacts are individuals who are contacted in an emergency like a student not met at a stop or when changes are made. The contacts are the only individuals who transportation is allowed to provide student information to. If the information shown is incorrect or has changed, please contact the student's school to have it changed. It is important that this is kept up-to-date.





Map - The section will provide a map indicating where a student's stop is from the home or sitter address. The map will show the walking path to the bus stops. To the left of the map it will show the address for a student's transportation and the location of the morning and afternoon bus stops.

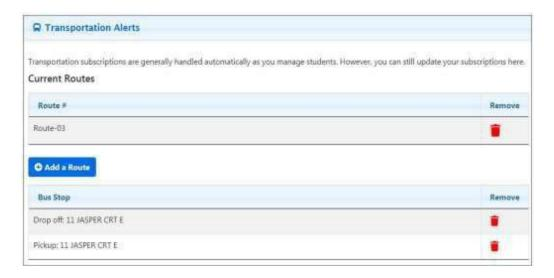
HOW TO VIEW YOUR SUBSCRIPTIONS

CLICK ON THE ICON BELOW



You will see 2 sections:

Transportation alerts - will notify families when there are updates to the bus at that time like the bus being late or the bus not running due to weather. The current route is the school bus number that a student is assigned to. If your student rides to two different addresses or you have multiple students riding different buses, more than one route will appear. Routes can be added and removed if you choose to. Below the routes will appear the bus stops that the student is assigned to. The drop off and pickup locations will be shown. Nothing needs to be done in this section because as you add a student, this section will be updated. If a subscriber does not want notifications about the route or specific bus stops, select the trash can to remove the route or bus stops from those notifications.



School alerts - notify families about any messages that are posted about a school like school closures. This section shows the schools that any notifications will be sent about. If a subscriber does not want notifications about the school, select the trash can to remove the school from those notifications. Below school alerts is the general notices section. General notices are alerts that are intended for all subscribers. General notices go to subscribers of all routes and schools. If a subscriber does not want notifications about general notices, select the trash can to remove the subscriber from those notifications.



YOUR ACCOUNT

My Account is where changes can be made to your account and preferences. The email used for the account can be changed by adding the new email and adding a new password. If you choose to not receive any notifications, this can be changed in this section by checking off "I want to receive email alerts". Your email account is the only way STWDSTS sends out notifications to parents. Please ensure you check your junk mail/spam/ mailbox size regularly incase notifications are not arriving. STWDSTS has no control over personal and or corporate email accounts. It's up to the parents'/subscribers' to monitor and contact their local IT.



Preferences allow a subscriber to make important changes to their account. This section allows families to change the language of the notification for individuals who do not speak English as a first language. This section also allows subscribers to change their password or delete their account if students graduate or no longer use transportation.

